


.16 H LS

.17 i LS

Truck-mounted concrete pump BSF 31-5.16 H

Output up to 170 m³/h Delivery pressure up to 130 bar*

ergenic[®]3



Note: Standard version. Dimensions and weights depend on truck and pump model. Dimensions in mm, MB-Actros 3243 as example. For illustration only.

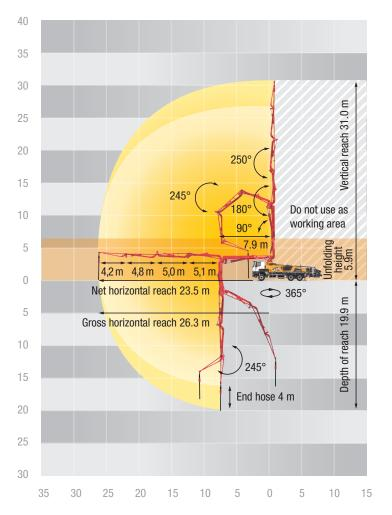
Technical data

| Boom M 31-5 | | | |
|------------------|-------|---|--------|
| Sections | | | 5 |
| Reach height | | m | 30.5 |
| Horizontal reach | gross | m | 26.3 |
| | net | m | 23.5 |
| Reach depth max. | | m | 20.4 |
| Unfolding height | | m | 5.7 |
| End hose length | | m | 4 |
| Folding system | | | MZR |
| Delivery line | | | DN 125 |

| Pump | | BSF | .16 H | .16 H LS | .17 i LS |
|-------------|-------------------|--------|-------|----------|----------|
| Rod side | Output | m³/h | 160 | - | - |
| | Delivery pressure | bar | 85 | - | - |
| | Strokes | 1/min. | 31 | - | - |
| Piston side | Output | m³/h | 108 | 160 | 170 |
| | Delivery pressure | bar | 130 | 85 | 85 |
| | Strokes | 1/min. | 21 | 26 | 27 |
| | Delivery cylinder | Ø mm | 230 | 250 | 250 |
| | Stroke | mm | 2100 | 2100 | 2100 |

*) Delivery line boom max. 85 bar.

All data maximum theoretical.



BSF 31-5 Reach information diagram, Support

Delivery scope Standard Line

Support

| Full support system | |
|-------------------------------------|--|
| Support plates (4x), in 2 magazines | |

Control systems

| Agitator, controllable via remote control or local |
|--|
| EOC 2.0 (Ergonic Output Control) |
| Ergonic 3 control system |
| Ergonic Graphic Display 9.7" incl. Ergonic diagnosis interface |
| Radio remote control with display |
| |

Hopper

| Agitator rotation automatic, dep. on pump direction |
|---|
| Agitator safety switch off (RFID) |
| Central hopper lubrication, electric |
| Delivery cylinder, chrome-plated |
| Hinged elbow with cleaning port |
| Rubber collar on concrete hopper |
| Spectacle wear plate DURO 22 |
| |

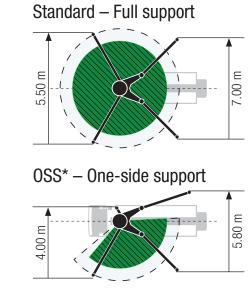
Steps left and right, zinc-plated S-valve transfer switchover fast/slow Wash-out port lid with locked slide pin

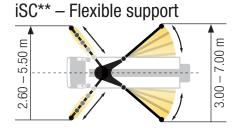
Cleaning

| Cleaning hose 8 m + 2 m incl. bracket and nozzle |
|---|
| Compressed air connection, rear side |
| Connection for water tank filling, both-sided |
| Container for sponge balls |
| Operating position at hopper to drain water pipe |
| Water outlet on hopper, for small quantities (1/2") |
| Water pump, 160 l/min 25 bar |
| Water tank 500 I |
| |

Delivery line

| Deck delivery line in boom delivery line quality |
|--|
| Delivery line PROLINE 1000 (1-layer) |
| End hose 4 m DN125 |





Dimensions can differ depending on configuration. Support width based on center of support leg. Diameter of swivel plate 270 mm.

* non EEA, no CE marking

** EEA, CE marking

Safety

| - | |
|---|--|
| Connections for hydraulic emergency supply (boom) | |
| Guardrail right side | |
| Mushroom button for horn, yellow | |
| Towing eye | |
| | |

Lighting

| Control points lighting, LED |
|--|
| Hopper lighting, LED |
| Light for illumination pump and water box, LED |
| Lighting of control box, LED |
| |

Miscellaneous

| Delivery note box plastic | |
|--|--|
| Hydraulic hose for replacement in hose pack | |
| Operating instruction and spare parts manual (1x paper, 1x CD-ROM) | |
| Paintwork Putzmeister Standard | |
| Tool kit | |

Putzmeister Concrete Pumps GmbH | P.O. Box 2152 | 72629 Aichtal | Tel. +49 7127 599-0 | Fax +49 7127 599-520 | pmw@putzmeister.com Right to make amendments reserved | © by Putzmeister | All rights reserved | Printed in Germany | 22 01